
Lesson Plans for Teachers: A Comprehensive Guide

Lesson plans are an essential tool for teachers. They provide a roadmap for the lesson, helping to ensure that teachers are organized, prepared, and effective. A well-written lesson plan will outline the learning objectives, materials needed, procedures, and assessment strategies for the lesson.

There are many benefits to using lesson plans. They can help teachers to:

- Stay organized and prepared. A lesson plan will help teachers to keep track of what they need to do during the lesson and ensure that all materials are ready.
- Deliver effective instruction. A lesson plan will help teachers to stay on track and deliver the lesson in a clear and concise manner.
- Differentiate instruction. A lesson plan can be used to differentiate instruction for students with different learning needs.
- Engage students. A well-written lesson plan will include activities and strategies that will engage students and keep them learning.
- Assess student learning. A lesson plan will help teachers to assess student learning and identify areas where students need additional support.

There are many different formats for lesson plans, but most lesson plans will include the following components:



Using Art to Teach Reading Comprehension Strategies:

Lesson Plans for Teachers by Jennifer Klein

★ ★ ★ ★ 4.9 out of 5 Language : English File size : 3366 KB Text-to-Speech : Enabled Screen Reader : Supported Enhanced typesetting: Enabled : Enabled Word Wise Print length : 124 pages Paperback : 212 pages

Item Weight

Dimensions : 6.69 x 0.5 x 9.61 inches

: 15.7 ounces



- Learning objectives. Learning objectives are statements that describe what students will be able to do by the end of the lesson.
- Materials needed. This section lists the materials that teachers need for the lesson, such as handouts, books, or manipulatives.
- Procedures. This section outlines the step-by-step procedures for the lesson, including how the teacher will introduce the topic, engage students in learning activities, and assess student learning.
- Assessment strategies. This section describes how teachers will assess student learning, such as through quizzes, tests, or observations.
- Differentiation strategies. This section describes how teachers will differentiate instruction for students with different learning needs.
- Reflection. This section allows teachers to reflect on the lesson and identify areas for improvement.


There are many different ways to write a lesson plan. Some teachers prefer to use a template or form, while others prefer to create their own format. No matter what format you choose, the most important thing is to ensure that your lesson plan is clear, concise, and thorough.

Here are some tips for writing a lesson plan:

- Start by identifying the learning objectives for the lesson. What do you want students to be able to do by the end of the lesson?
- Gather the materials you will need for the lesson. This includes handouts, books, manipulatives, and any other resources you will need.
- Outline the procedures for the lesson. Be specific and include all the steps you will take, from introducing the topic to assessing student learning.
- Describe the assessment strategies you will use. How will you assess student learning? Will you use quizzes, tests, or observations?
- Identify any differentiation strategies you will use. How will you accommodate students with different learning needs?
- Leave room for reflection. At the end of the lesson, take some time to reflect on how it went and identify areas for improvement.

Lesson plans are an essential tool for teachers. They help to ensure that lessons are organized, prepared, and effective. By following the tips in this article, you can write lesson plans that will help you to engage students, differentiate instruction, and assess student learning.

- Lesson Planning Template
- How to Write a Lesson Plan
- <u>Differentiation Strategies for Lesson Plans</u>
- Assessment Strategies for Lesson Plans
- Lesson Plan Examples




Using Art to Teach Reading Comprehension Strategies:

Lesson Plans for Teachers by Jennifer Klein

★ ★ ★ ★ 4.9 out of 5 : English Language : 3366 KB File size Text-to-Speech : Enabled Screen Reader : Supported Enhanced typesetting: Enabled Word Wise : Enabled Print length : 124 pages Paperback : 212 pages Item Weight : 15.7 ounces

Dimensions : 6.69 x 0.5 x 9.61 inches





Shipwrecked For 13 Days On Coral Reef: A Tale of Survival and Resilience

In the vast expanse of the Pacific Ocean, where towering waves crashed against the unforgiving coastline, a tale of unimaginable survival unfolded. A group...



Where the World Is Quiet: Delving into a Realm of Serene Sonority

A Tapestry of Serenity In the tapestry of life, where vibrant hues and muted whispers intertwine, there exist pockets of tranquility—oases where the restless...